"The Connect Soft Modular Sofa is a seating system, rooted in the idea of uncovering the perfect proportional connections between the different components within a sofa. Designed with a deep, low seat, loose upholstery and an inherently soft filling, the Connect Soft Modular Sofa is at once elegant and contemporary—a sentiment that is echoed through its small feet underneath for a hovering expression while its box stitching infuse it with a modern touch. The design adds a geometric and elegant perspective to the archetypal modular sofa, paired with an ultra-soft comfort for hours of lounging."



- Anderssen & Voll

Designed by Anderssen & Voll

About the Designer Anderssen & Voll are two thirds of the former Norway Says and among the most prominent and

successful Norwegian designers. They have formerly been named both Norwegian

and Scandinavian Designers of the Year in Norway and have received international awards and

recognition for their work with furniture, lighting, and home accessories.

Environment Indoor

Country of Production Lithuania

Preassembled Yes - but assembling of configuration is needed.

Description The Connect Soft Modular Sofa brings together elegant and geometric proportions with a deeply

inviting comfort. With its minutely-shaped forms, characterful corners and inherently soft seat, the Connect Soft Modular Sofa acts as the heart of any space while its modularity allows for its user to

tailor the design to their exact taste and space.

Material Seat and back frame made in FSC™-certified (FSC-C028824) wood. Back frame is covered with cold-

foam filing and wadding. Seat is made with zig-zag springs, felt, cold-foam and wadding. The module is upholstered in high-quality textiles, imitation leather or leather with a thin lining of

wadding underneath. Modules are kept together with connecting metal brackets.



Cleaning & Care

For textile upholstered versions: In case of stains, we generally recommend removing non-greasy stains by carefully dabbing with a lint-free cloth or sponge wrung out in clean warm water. If necessary, clean by dabbing with soapy water made with a little dish soap. Finally, dab the surface with clean water. We advise visiting Kvadrat.dk, Nevotex.dk, Maharam.com or Gabriel.dk for further cleaning and maintenance instructions for your chosen textile, as the cleaning methods may vary from one textile to another.

Imitation Leather:

Clean with lukewarm PH-neutral soapy water and a soft cloth or soft brush. Do not use solvents or chemical cleaners, but cleaning can be done with alcohol-based cleaners. Finally, wipe with a damp cloth afterwards

Leather:

As a natural material, leather requires looking after. If you care for the leather in the right way, it will become even more beautiful over time.

Refine Leather, Easy Leather and Endure Leather: Clean leather with a dry cloth regularly. treat the leather at least four times a year using only special leather treatment products. Visit ca-mo.com further information on cleaning leather.

Allure and Grace Leather: Only vacuum clean with a soft brush. Never use soap or water otherwise the velvety look and feel will disappear. Do not apply leather grease or soak the leather. Avoid any chemical products, such as saddle soap, leather cleaners or household products.



Dimensions

Left Armrest (A)

 Height:
 69 cm / 27.17"

 Width:
 104,4 cm / 41.14"

 Depth:
 99 cm / 38.98"

 Seat Height:
 40 cm / 15.75"

 Seat Depth:
 66 cm / 25.98"

 Armrest Height:
 55,5 cm / 21.85"



Right Armrest (B)

 Height:
 69 cm / 27.17"

 Width:
 104,5 cm / 41.14"

 Depth:
 99 cm / 36.42"

 Seat Height:
 40 cm / 15.75"

 Seat Depth:
 66 cm / 25.98"

 Armrest Height:
 55,5 cm / 21.85"



Left Open-Ended (C)

 Height:
 69 cm / 27.17"

 Width:
 104,5 cm / 41.14"

 Depth:
 99 cm / 38.98"

 Seat Height:
 40 cm / 15.75"

 Seat Depth:
 66 cm / 25.98"



Right Open-Ended (D)

 Height:
 69 cm / 27.17"

 Width:
 104,5 cm / 41.14"

 Depth:
 99 cm / 38.98"

 Seat Height:
 40 cm / 15.75"

 Seat Depth:
 66 cm / 25.98"



Center (E)

 Height:
 69 cm / 27.17"

 Width:
 83 cm / 32.68"

 Depth:
 99 cm / 38.98"

 Seat Height:
 40 cm / 15.75"

 Seat Depth:
 66 cm / 25.98"



Corner (F)

 Height:
 69 cm / 27.17"

 Width:
 99 cm / 38.98"

 Depth:
 99 cm / 38.98"

 Seat Height:
 40 cm / 15.75"

 Seat Depth:
 66 cm / 25.98"



Left Armrest Chaise Longue

(G)

 Height:
 69 cm / 27.17"

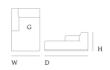
 Width:
 104,5 cm / 41.14"

 Depth:
 142,5 cm / 60.04"

 Seat Height:
 40 cm / 15.75"

 Seat Depth:
 125 cm / 49.21"

 Armrest Height:
 55,5 cm / 21.85"



Right Armrest Chaise

Longue (H)

 Height:
 69 cm / 27.17"

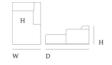
 Width:
 104,5 cm / 41.14"

 Depth:
 152 cm / 60.04"

 Seat Height:
 40 cm / 15.75"

 Seat Depth:
 125 cm / 49.21"

 Armrest Height:
 55,5 cm / 21.85"





Ottoman (I)

Height: 40 cm / 15.75" 99 cm / 38.98" Width: Depth: 99 cm / 38.98" Seat Height: 40 cm / 15.75" Seat Depth: 99 cm / 38.98"



Ready-to-Ship

Re-wool 128 Clay 12



Made-to-Order

This product can be upholstered in the following textiles: Acca, Allure Leather, Balder, Beck, Canvas, Clara, Clay, Divina, Divina MD, Divina Melange, Easy Leather, Ecriture, Endure Leather, Fiord, Grace Leather, Grain, Hallingdal, Hearth, Illusion Leather, Manner, Ocean, Planum, Refine Leather, Remix, Re-wool, Sabi, Steelcut, Steelcut Trio, Twill Weave, Vancouver, Vidar

Upholstery Consumption for Customers' Own Material

Module A+B: Textile upholstery: 4,1 m / 4.5 yds — Leather upholstery: 7,89 m2 / 84.9 ft2 Module C+D: Textile upholstery: 3,6 m / 4.0 yds — Leather upholstery: 7,07 m2 / 76.1 ft2 Module E: Textile upholstery: 3,2 m / 3.6 yds — Leather upholstery: 6,11 m2 / 65.8 ft2 Module F: Textile upholstery: 4,2 m / 4.6 yds — Leather upholstery: 8,11 m2 / 87.3 ft2 Module G+H: Textile upholstery: 5,0 m / 5.5 yds — Leather upholstery: 9,88 m2 / 106.4 ft2 Module I: Textile upholstery: 3.3 m / 3.7 yds — Leather upholstery: 5.04 m/s / 54.3 ft2 Cushion: Textile upholstery: 0.9 m / 1.1 yds — Leather upholstery: 0.86 m/s / 9.3 ft2

Tests, Labels δ Certifications

Forest Stewardship Council™ (FSC-C028824) Eco-Labels δ Certificates

VOC — Bifma X 7.1 VOC — CDPH 01350

Safety & Regulations **EAC** Certificate Technical Bulletin (TB)

Strength, Durability δ BIFMA X5.4 — Lounge & Public Seating Stability EN 1022 Furniture EN 16139-L2 Furniture

> EU/US versions upholstered with a large selection of Kvadrat textiles are tested to VOC CDPH 01350 and VOC Bifma X7.1.: Balder, Canvas, Clara, Clay, Divina, Divina MD, Divina Mélange, Fiord, Hallingdal, Hero, Remix, Re-wool, Rime, Steelcut, Steelcut Trio, Still, Vidar, Twill weave, Refine Leather and Easy leather. Seat and back frame made in FSC™-certified

(FSC-C028824) wood.



Explore Assets DOWNLOAD SITE

Create Your Own PRODUCT PLANNER



CONNECT SOFT MODULAR SOFA—ORDER GUIDE

The Connect Soft Modular Sofa brings together elegantly slender proportions with a deeply inviting and ultra-soft comfort. Being as the heart of any space, its modularity allows for its user to tailor the design to their exact taste and space.

Choose between 9 predesigned configurations or create your own choosing from 9 seating modules and optional cushions, following the guidelines below.

Visit planner.muuto.com to create your own configuration online.

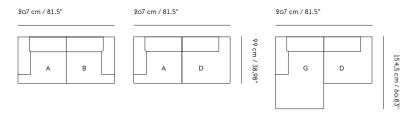
Create your own Connect Soft Configuration

1. SEATING MODULES Select your desired seating modules. Add the item numbers of the desired textile separately to your order. Note You can only connect seating modules with pre-mounted linking brackets on the sides, illustrated here with dotted lines. Pouf Module I can either be connected to other modules with pre-mounted linking brackets or be used as a freestanding module. Corner Module F is designed to be used as corner. If used as End Module with armrest, the textile direction can differ. Modules connected on the left side of Corner Module F will have the same textile direction. The textile direction of modules connected on the right side will run into the $\,$ opposite direction. 2. CUSHIONS Specify optional cushions in the desired textile for added comfort and a lounging expression. 64 cm / 25.20" 11 cm / 4.33"

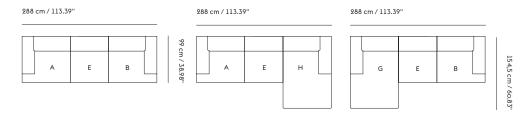
CONNECT SOFT MODULAR SOFA—ORDER GUIDE

INSPIRATION FOR YOUR CONFIGURATION

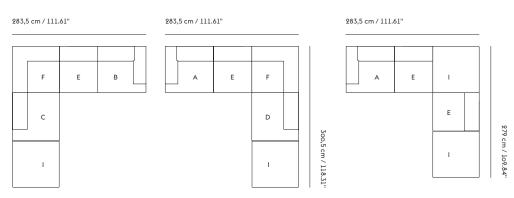
2-seater Configurations



3-seater Configurations



Corner Configurations



General note

The total dimensions of the configurations are indicative and can vary due to the inherent softness of the design and depending on how close the modules are placed as well as how many modules that are combined.

